



# LL4001G - LL4007G

1.0AMP Surface Mount Glass Plassivated Silicon Rectifiers

MELF



## **Features**

- Plastic package has carries underwriters Laboratory flammability classification 94V-0
- ♦ Surge overload rating to 30 Ampers peak
- ♦ Ideal for printed circuit board.
- Reliable low cost construction utilizing molded plastic technique results in in-expensive product.
- High temperature soldering guaranteed: 260°C / 10 seconds at terminals.

# **Mechanical Data**

- Solderability per MIL-STD-750, method 208 at terminals.
- ♦ Mounting position: Any
- ♦ Weight: 0.12 gram

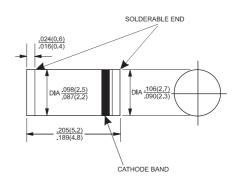
### **Maximum Ratings and Electrical Characteristics**

Rating at 25 °C ambient temperature unless otherwise specified. Single phase, half wave, 60 Hz, resistive or inductive load. For capacitive load, derate current by 20%

Type Number	Symbol		LL 4002G	LL 4003G	LL 4004G	LL 4005G	LL 4006G		Units
Maximum Recurrent Peak Reverse Voltage	V <sub>RRM</sub>	50	100	200	400	600	800	1000	V
Maximum RMS Voltage	V <sub>RMS</sub>	35	70	140	280	420	560	700	V
Maximum DC Blocking Voltage	V <sub>DC</sub>	50	100	200	400	600	800	1000	V
Maximum Average Forward Rectified Current $@T_A = 75$ °C	I <sub>(AV)</sub>	1.0							А
Peak Forward Surge Current, 8.3 ms Single Half Sine-wave Superimposed on Rated Load (JEDEC method )	I <sub>FSM</sub>	30							А
Maximum Instantaneous Forward Voltage @1.0A	V <sub>F</sub>	1.1							V
Maximum DC Reverse Current @ $T_A$ =25 °C at Rated DC Blocking Voltage @ $T_A$ =125 °C	I <sub>R</sub>	5 100							uA uA
Typical Junction Capacitance (Note 1)	Cj	15							pF
Typical Thermal Resistance (Note 2)	$R_{\theta JC}$	50							°C/W
Operating and Storage Temperature Range	$T_J, T_{STG}$	- 65 to + 150							°C

Notes: 1. Measured at 1 MHz and Applied Reverse Voltage of 4.0 Volts D.C.

2. Thermal Resistance from Junction to case. Mount on 0.2" x 0.2" Cu-pad on P.C.B.

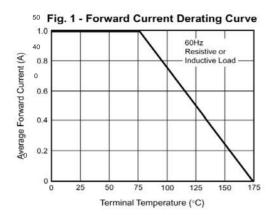


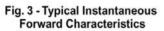
**Dimensions in inches and (millimeters)** 

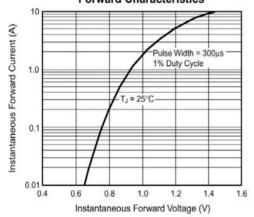


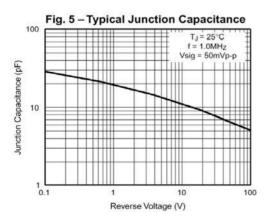
#### RATINGSAND CHARACTERISTIC CURVES (LL4001G THRU LL4007G)

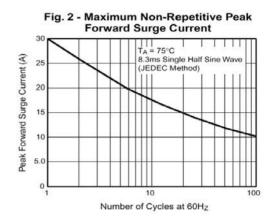
1



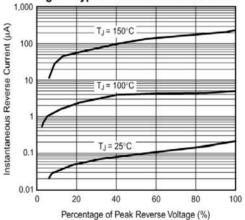


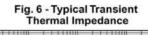


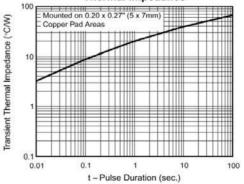












Version:B12